#### **Original research**

# THE CONTENTS OF NITRATES IN FOOD AND THEIR IMPACT ON THE HEALTH OF THE POPULATION OF MELITOPOL

Iryna Havrysh,<sup>1</sup> Tetiana Kopylova,<sup>1</sup> Volodymyr Vorovka<sup>1\*</sup>

**Author information:** 1. Department of Ecological Safety and Rational Natural Use, Bogdan Khmelnitsky Melitopol State Pedagogical University, Melitopol, Ukraine

**Abstract**: An important characteristic of the quality and safety of foods of plant and animal origin is the content of common contaminants such as nitrates and nitrites. From 2017-2019, we investigated the nitrates and nitrites in food of plant and animal origin in Melitopol, Ukraine. Plant foods were purchased from supermarkets and farmers' markets in May (spring) and September (autumn). Meats were analyzed one year (2019). The largest concentrations of nitrates were observed in spring vegetables and strawberries from the farms that used common agro-technological methods. The lowest nitrate levels were found in the vegetables and fruit grown on local farms and sold at farmers' markets. Safe nitrate levels were found in fresh meat, but the sausage products contained dangerous levels. The nitrate and nitrite pollution of food affect the health status of the population of Melitopol, which is most often manifested in morbidity of the cardiovascular or digestive systems, oncopathology, and food poisoning.

Keywords: Food, Nitrates, Nitrites, Contaminants, Melitopol, Diseases of the population

**INTRODUCTION** Nutrition is one of the most important factors affecting the physical and mental capacities of the human body. Man is a heterotrophic organism, who consumes both plant and animal foods to obtain the proteins, fats, and carbohydrates to support life. Each food is characterized by both its nutritional value and by the presence of foreign, potentially dangerous compounds of anthropogenic or natural origin [1] as contaminants. Of the food contaminants, nitrates and nitrites are among the most widespread and dangerous [2] and therefore, the study of their contents in food products continues to be of importance.

Nitrates are colorless crystalline substances, salts of nitric acid HNO<sub>3</sub>, which are a normal product of metabolism of nitrogenous substances of any organism. They are formed by the interaction of nitric acid with the corresponding metals, or their oxides or hydroxides. Nitrites are colorless crystalline substances, salts of nitric acid HNO<sub>2</sub>, which are formed from nitrogen oxides. Organic nitrites are part of all plant and animal organisms [3].

\*Corresponding author: Volodymyr Vorovka phone +380963386340, e-mail: <u>geofak\_mgpu@ukr.net</u>

Iryna Havrysh, Tetiana Kopylova, Volodymyr Vorovka ©

In the human body, nitrates are converted to nitrites that react with amines and amides to form nitrosamines, which have carcinogenic properties [3]. The formation of nitrosocompounds occurs during the interaction of nitric acid with secondary amines in food in the process of their culinary processing and also inside the body [4].

Nitrates enter the human body primarily with fruits and vegetables, and nitrites enter the human body primarily with meat products [3,5-10]. In the case of a balanced nutritional ration, 70-80% of the daily dose of nitrates and nitrites are consumed as vegetables, 5-10% with fruit and berries, and the rest with water, meat, fish, and cheese products [11].

Research [3,12] has shown that the nitrate content of plants depends upon many factors such as the species and variety, the age, the agro-technical methods of growth, the climate, the soil type, the intensity and duration of light, the degree of maturation, and the mode of storage of the plant to be eaten. Nitrates are mainly accumulated in the roots, the stems, the footstalks, and the large veins of the leaves. Nitrates are highest in green vegetables (lettuce, parsley, fennel, spinach) and the root-crops (red beets, carrots, radishes). Relatively few nitrates exist in tomatoes and potatoes. Early vegetables contain more nitrates than late vegetables. Vegetables grown in greenhouses typically contain 2-12 times more nitrates than vegetables grown in open soil.

Table 1 contains the nitrate concentrations of some vegetables and fruits according to the Scientific-Research Center of the Ministry of Health of Ukraine [6,13]. Additional sources of nitrates and nitrites are milk, cheese, meat, and fish. They originate from contaminated water and feed (Table 2) or from compoundsT added as preservatives and color stabilizers [11].

Depending on a person's daily diet, consumption of nitrates can oscillate from amounts that are safe to levels that become a risk.

Research has shown that nitrates and nitrites are characterized by a wide spectra of toxic effects [14-17]. Children, pregnant women, seniors, and individuals with chronic diseases of the respiratory system, nervous systems, or hematopoietic organs are at high risk.

According to World Health Organization recommendations on nutritional additives, the allowable daily dose of nitrates for adults is 5 mg/kg/day and for children, 2.5 mg/kg/day [6]. They suggest intake for children 6-12 months, 1-3 years, and 4-6 years be limited to 45, 57, or 141 mg/day, respectively.

21

The research of the contents of nitrates and nitrites in food and their impact on human health has world significance, because they are conducted in many countries around the world such as Egypt [18], Poland [13], Belgium [19], Iran [20], Spain [21] and other countries. The different effects of nitrates and nitrites on the human body are researched, including on vegetarians [13,22,23], and also the positive effects of nitrates on patients with chronic kidney disease [21].

**MATERIAL AND METHODS** The purpose of the article is to determine the contents of nitrates in foods of plant

Vegetables and fruits	Average nitrate contents, mg/kg
Beet	1049.7 ± 158.3
Onion	381.6 ± 31.4
White cabbage	337.7 ± 33.3
Carrots	253.2 ± 9.7
Onions	237.9 ± 41.3
Cucumbers in green houses	237.8 ± 41.3
Cucumbers in arable lands	165.5 ± 12.9
Tomatoes in green houses	144.5 ± 16.7
Potatoes	108.7 ± 6.5
Melons	83.3 ± 8.3
Tomatoes in arable lands	76.4 ± 3.1
Apples	39.7 ± 5.3
Watermelons	37.9 ± 12.8

 Table 1 Average calculated nitrate contents of vegetables and fruits in Ukraine [6]



Food of animal origin	Range of Nitrates, mg/kg
Canned vegetables and meat	470-3200
Sea fish	14.0–21.0
River fish	3.0–4.3
Sausage	2.5–3.9
"Doktorska" sausage	2.4–5.8
Chicken	2.1–4.0
Pork	1.4–5.4
Cheese	1.5–2.0
Pasteurized milk	1.1–14.0
Dairy products	0.5–6.0
Fresh beef	0–40

International Journal of Integrative Pediatrics and Environmental Medicine, V6, 2020, 20-29

 Table 2 Average calculated nitrate concentrations of animal foods in Ukraine, mg/kg [6,23]

and animal origin, and to analyze the presence of nitrate and nitrite of nutritional additives (E 250-253) in foods of animal origin.

Our research was conducted from 2017-2019 in Melitopol, Ukraine. We gathered data on the presence of nitrates and nitrites in the food supply, as well as statistical data from the town's department of healthcare about the health status of the population of Melitopol [24-26].

Melitopol is a town in southeast Ukraine with a population of more than 153,000 people. It is a city with well-developed industry specialized in mechanical engineering (production of internal combustion engines, cars, tractor turbines, refrigeration machines, and hydraulic equipment) and the processing of agricultural raw materials (oil extraction, food caning and packing, and baking plants).

The objective of the research was to sample vegetables (potatoes, onions, carrots, tomatoes, cucumbers) and fruit apples, strawberries), and foods of animal origin (meat, hard cheese, ham, sausage, meat pates) purchased at 4 outlets in Melitopol. These included three supermarkets ("A" - 1 point,

"B" - 2 points) and the local central market (3 points of farmer's sales and 4 points of private sales). It is a place of trade of owners of private farmsteads (mainly pensioners) who independently grow agricultural products in personal plots using organic farming and without the use of chemicals.

The research on the presence of nitrates and nitrites in food was conducted in the laboratory of the Department of Ecological Safety and Rational Natural Use of Bogdan Khmelnitsky Melitopol State Pedagogical University. Nitrates were determined in plant products in May and September of 2017-2019 for a total of 6 sampling periods. Foods of animal origin were sampled 3 times in 2019.

The quantification of nitrate-ions in the food samples was carried out using two methods. The express-method used a digital nitrate-tester (SOEKS ® Model NUC-019-1, Kyiv, Ukraine) and the potentiometric method using the lionomer I-160MI (Kyiv, Ukraine) with the ion-selective electrode ELIS-121NO3 K80.7. The divergence of results between the 2 instruments never exceeded 7%. For the study, 864 samples of plant foods and 21 samples of

animal products were analyzed.

Information on the nitrate content and the nutritional additives (E 250-253) of cheese and meat products was taken from the ingredients lists on the packaging of 21 types of these products. The information about the health status of the population of Melitopol was obtained from the reports of the Melitopol department of healthcare from 2017-2019 [24-26].

**Results and Discussion** The quantitative determinations of the concentration of nitrate-ions in the foods of plant origin are summarized (Table 3) with the maximum allowable concentration (MAC) for each food [6,21].

Nitrate concentrations in the spring potatoes exceeded the MAC in 38.8% of the samples. All autumn production exceeded the MAC. All of the potatoes purchased at the central market in the spring had high nitrate contents and in 27.8% of the autumn samples high nitrate concentrations were found. Potatoes grown at home did not exceed the MAC.

Onions sold in the supermarkets exceeded nitrate MAC in 100% and 55.5% in the spring and autumn samples, respectively. Excesses over the allowable nitrate concentration were found in all onion samples sold at the farmers' markets. Onions grown at home had nitrate concentrations approximately 15% lower than retail spring samples and autumn samples had concentrations below the MAC.

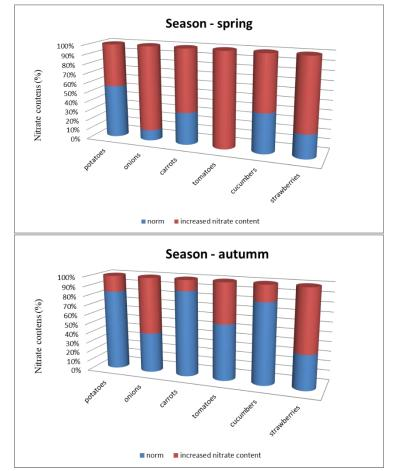
In the harvests of 2017-2019, carrots sold in the supermarkets in the spring displayed nitrate that slightly exceeded the normative indicator 44.4% of the time, and all autumn carrots were below the MAC. Carrots from the farms exceeded MAC in 100% of the spring samples and in 50% of the autumn samples. Carrots grown at home did not exceed the normative indicator.

Tomatoes sold in the supermarkets exceeded MAC in the spring samples but were near MAC in the autumn.

In the harvests of 2017-2019, spring cucumbers slightly exceeded the MAC in 44.4% of the samples and all autumn cucumbers were close to MAC. Local farm products and home-grown cucumbers had nitrate concentrations near the MAC. Apples did not exceed the normative indicator. The lowest nitrate levels in apples were found in the spring, due to the lengthy storage of the fruit. The nitrate contents decreased with the ripening of the fruit.

In strawberries sold in the supermarkets, the nitrate contents in 100% of the spring and in 83.3% of the autumn samples were above the normative indicator from 0.2 to 0.9 times. In strawberries grown at home, the nitrate contents of all spring and autumn samples did not exceed the MAC.

The seasonal dynamics of plant food production (Figure 1) shows that the MAC for nitrates was exceeded in spring samples of tomatoes (100%), onions (89%), and strawberries (75%). The nitrate concentrations in carrots, cucumbers and potatoes exceeded MACs in 63.88, 58.33 and 44.44% of cases, respectively. In the autumn periods excesses were less frequent. Cases that exceeded the MACs of nitrates in the autumn samples included strawberries (63.89%), onions (58.33%), and tomatoes (41.67%). The nitrate MACs of potatoes, cucumbers, and carrots were exceeded 16.67, 16.66, and 11.11% of the time, respectively.



**Figure 1** Part (%) of nitrate content in food products of plant origin of the Melitopol trade network (2017-2019)



## International Journal of Integrative Pediatrics and Environmental Medicine, V6, 2020, 20-29

Table 3 Nitrate concentration in food of plant origin in Melitopol (min-max) and mean, mg/kg

		POTATOES	6 (Maximum a	llowable nitrat	e concentratio	n (MAC) = 250 mg/kg
Name of point of sale	2017		2018		2019	
	Spring	Autumn	Spring	Autumn	Spring	Autumn
Supermarket A	224-249	155-186	229-239	168-218	251-268	190-206
	237.67	173.5	234.0	194.83	262.67	199.83
Supermarket B	<u>242-278</u>	169-197	216-245	<u>187-211</u>	<u>246-271</u> -	<u>173-202</u>
	263.67	182.67	234.33	198.33	259.17	187.5
Central Market: Farming	<u>342-437</u>	204-286	<u>328-399</u>	229-274	<u>339-482</u>	<u>203-260</u>
Producers	397.17	267.83	372.0	255.17	422.17	243.17
Central Market: Private	<u>164-189</u>	<u>105-138</u>	<u>149-202</u>	129-160	<u>167-215</u>	<u>131-196</u>
Producers	179.33	124.83	188.33	145.17	196.67	164.0
			ONIONS MA	C=80 mg/kg		
Supermarket A	<u>99-118</u>	75-99	<u>95-98</u>	72-97	85-118	77-115
	109.0	92.83	96.66	88.67	104.0	104.67
Supermarket B	<u>98-126</u>	70-107	<u>96-116</u>	79-98	88-105-	<u>73-102</u>
	117.5	98.17	111.33	89.17	97.5	94.83
Central Market: Farming	<u>152-337</u>	<u>124-166</u>	164-309	<u>119-184</u>	183-336	<u>113-169</u>
Products	269.5	143.0	252.83	167.5	276.67	150.33
Central Market: Private Products	<u>79-88</u>	<u>32-59</u>	<u>81-92</u>	49-57	77-102	<u>48-64</u>
	83.33	50.17	87.83	53.83	94.33	57.17
		•	CARROTS MA	C=250 mg/kg	•	
Supermarket A	204-269	<u>185-231</u>	209-264	183-218	<u>171-308</u>	<u>196-226</u>
	247.5	209.17	247.5	<u>204.5</u>	272.33	211,0
Supermarket B	232-298	<u>189-217</u>	198-279	164-201	205-263	<u>173-202</u>
	269.17	205.33	246.0	189.33	254.33-	195.5
Central Market: Farming	<u>289-349</u>	<u>194-248</u>	<u>284-367</u>	<u>209-274</u>	<u>211-391</u>	<u>239-282</u>
Products	325.33	225.83	343.5	254.17	348.5	228.5
Central Market: Private Products	<u>184-240</u>	<u>87-160</u>	<u>189-252</u>	<u>109-187</u>	<u>160-205</u>	<u>71-144</u>
	221.33	139.83	199.33	166.17	189.5	118.5
			TOMATOES N	1AC=50 mg/kg		
Supermarket A	<u>185-219</u>	<u>114-164</u>	<u>196-214</u>	<u>89-118</u>	201-228	<u>90-106</u>
	204.5	142.33	205.5	107.17	216.33	100.33
Supermarket B	<u>187-239</u>	<u>125-157</u>	<u>189-216</u>	<u>97-121</u>	<u>198-241</u>	<u>73-102</u>
	116.17	146.5	204.67	110.5	223.33	96.5
Central Market: Farming	<u>192-341</u>	<u>144-216</u>	204-309	<u>119-154</u>	<u>171-302</u>	<u>133-160</u>
Products	285.67	196.67	271.5	126.5	244.67	149.17
Central Market: Private Products	174-210	59-108	181-202	44-92	191-225	76-99
	199.17	95.5	193.17	76.67	206.33	90.5
		С		AC=150 mg/kg	2	
Supermarket A	146-159	110-144	149-154	120-139	<u>125-160</u>	114-146
oup children contra	151.0	132.67	151.5	131.67	146.67	135.33
Supermarket B	139-154	125-146	142-156	114-141	138-152	109-138
	147.5	139.17	151.0	131.83	146.83	125.17
Central Market: Farming	152-171	134-166	154-183	119-154	161-193	133-179
Products	163.5	154.0	171.0	138.67	180.0	156.67
Central Market: Private Products	114-130	59-108	121-147	44-92	119-135	76-112
	124.0	76.33	134.0	63.83	126.33	96.33
		ST		MAC= 60 mg/k		
Supermarket A	<u>91-116</u>	<u>54-77</u>	79-106	<u>56-76</u>	<u>85-100</u>	60-86
	106.5	68.17	94.17	67.0	92.83	73.17
Supermarket B	96-108	50-59	88-97	<u>58-66</u>	82-105-	<u>53-74</u>
	101.33	54.67	89.0	60.37	96.17	68.83
Central Market: Farming	<u>129-147</u>	<u>84-113</u>	<u>126-163</u>	<u>90-107</u>	<u>133-194</u>	<u>91-109</u>
Products	138.67	99.17	146.0	99.83	171.17	101.0
Central Market: Private Products	<u>41-57</u>	<u>22-39</u>	<u>46-57</u>	<u>38-47</u>	<u>49-55</u>	<u>34-46</u>
	50.5	31.33	51.33	42,5	51.67	39.83

Our results confirmed the presence of high concentrations of nitrates in each plant food. Many of the spring vegetables and fruits were grown in a green house, with poor light, high moisture, and high concentrations of nitrogen-containing fertilizers in the soil.

Our analysis demonstrates that large concentrations of nitrates do not accumulate in fresh meat, so it is a safe food for the population. The sausage products contain the greatest concentrations of nitrates among the researched foods. The highest concentration of nitrates, which exceeded the MAC (200 mg/kg) 5.86 times is boiledsmoked sausage "Servelat", followed by the boiled sausage "Doktorska" (2.97 times), sausage "Molochni"

(2.42 times), and sausage with cheese (1.65 times). Nitrates were added during the productionn of these products in very high concentrations in the form of food additives (Table 4).

Modern food technology involves the wide use of food additives. Salts of nitrates and nitrites are added to the composition of meat products, sausage, and cheese to improve their shelf life and organoleptic characteristics

(taste, color, odor, and feel). In Ukraine, the food additives, E 250-sodium nitrite, E 251-sodium nitrate, and E 252-potassium nitrate may be added to foods, but in other countries these additives are banned. Food labels on all 34 investigated samples of boiled and boiled-smoked sausage, ham, and meat pate listed the additives E 250 and/or E 252. The additives were used to improve shelf life and color. The food additive E 251 was not detected in any analyzed animal product.

Our results confirmed that nitrates are detected in sausage products at the highest and most dangerous levels. Consumption of food products in this category should be limited.

Foods of plant and animal origin are the main sources of nitrates and nitrites to the human body. Our research has shown that these contaminants are present in the nutritional ration of the population of Melitopol, at often dangerous levels. Therefore, we tried to analyze the medical-demographic situation for the people of Melitopol.

The toxicity of the nitrate and nitrite load is most often manifested in morbidity of the cardiovascular and digestive systems, oncopathology, and food poisoning [14-17]. According to annual statistics for Melitopol, the number of the diseases connected with the consumption of environmentally contaminated food increased rapidly [24-26].

Today in Melitopol, the main health issue faced by the population is cardiovascular disease. From 2017-2019 an increase in deaths caused by circulatory system disease was noted. Annual increases in the number of cases of

Food	Nitrate content, mg/kg (MAC * nitrates = 200 mg/kg)	MAC for nitrates, times
Chicken meat	87	0
Pork	102	0
Beef	123	0
The highest-grade sausage "Molochni"	684	2.42
The highest-grade sausage with cheese	530	1.65
Boiled sausage of the highest grade "Doktorska"	795	2.97
Boiled-smoked sausage of the highest grade "Servelat"	1372	5.86

**Table 4** Nitrate concentrations in food from an animal source for the population of Melitopol in 2019 (n = 3samples of each product)

### International Journal of Integrative Pediatrics and Environmental Medicine, V6, 2020, 20-29

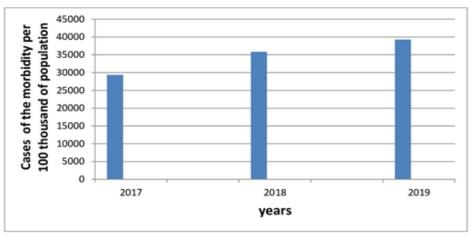


Figure 2 Cardiovascular Disease in Melitopol: 2017-2019

cardiovascular insufficiency, hypertension, myocardial infarction, coronary artery disease, stroke, atherosclerosis, and vegetative-vascular dystonia (Figure 2) were reported.

Of special concern is the increase in the number of strokes in young and middle-aged people in Melitopol (Figure 3). Strokes in children have been observed.

Among the known risk factors for cardiovascular pathology are the toxic effects of nitrates and nitrites. The high concentrations of these toxins in the sausage products and fresh vegetables, especially consumed by the children and the young people of Melitopol are particularly worrisome.

The origin and development of human cancer is a major consequence of pollution. Nutrition plays an important role

in the development of cancer and accounts for 35% of cases [14]. Intestinal, rectal, and mammary gland cancers are closely related to nutrition [14]. Nitrates and nitrites are carcinogens [15]. Malignant tumors place second in the cause of morbidity and mortality in Melitopol. For 2017-2019, 2483 new cases of malignant tumors were reported in Melitopol [24-26]. During this period the frequency of cancer steadily increased (Table 5).

Oncopathology of the digestive system and the peritoneal organs was as high as 26.7% (Figure 4) which in many cases could be related to the nitrate and nitrite pollution of food.

per 100 thousand population (in 2017 it per 100 thousand population (in 2017 it per 100 thousand population (in 2017 it 0 0-20 years 0 0 0-20 years

Among the population of Melitopol, the number of cases of digestive organ disease increased every year. In 2019, 18.9 thousand cases of digestive diseases were reported per 100 thousand population (in 2017 it was 17 thousand

Figure 3 Cardiovascular disease by age in Melitopol (2017, 2019)

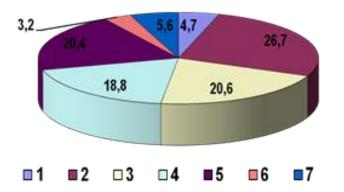


Year	2017	2018	2019
The absolute number	780	834	869
Frequency in population (%)	0.49	0.53	0.55

 Table 5
 Cancer of population of Melitopol (2017-2019)

per 100 thousand population). Among the digestive diseases, gastritis and duodenitis (24.3%), cholecystitis and cholangitis (19.8%), gastric and duodenal ulcer (14.9%), disease of pancreas (11.5%), and chronic hepatitis (5%) were the most common in the town. Digestive diseases were the fourth most common cause of death in the population. Cirrhosis of the liver, pancreatitis, and gastric ulcer were the most common causes in this group.

In Melitopol, the total number of food poisoning cases doubled for the period 2017-2019 and one of the reasons for the increase may be pollution of the food with nitrates and nitrites [26].



**Figure 4** Frequency of oncopathology (%) among the population of Melitopol (2017-2019): 1 - mouth and throat; 2 - digestion and peritoneum; 3 - breathing; 4 - bones, connective tissues, skin, mammary gland, thyroid and other endocrine glands; 5 urogenital system; 6 - nervous system and organs of sense; 7 - lymphatic and hematopoietic tissue.

**Conclusion:** High concentrations of nitrates in food of vegetable origin from the Melitopol trade network were observed. The greatest number of nitrates were found in spring vegetables and strawberries, which are produced by the farms, where modern agro-technological techniques were employed. The lowest concentrations of nitrates

were found in the vegetables grown in the farmland using predominantly organic fertilizers.

We found that concentrations of nitrates were higher in the spring period than in the autumn. The levels dangerous to human health were the nitrate concentrations in the spring products such as tomatoes - 100%, onions - 88.89%, strawberries - 75%, carrots - 63.88%, cucumbers - 58.33%, and potatoes - 44.44%; and in autumn: strawberries - 63.89%, onions - 58.33%, tomatoes - 41.67%, potatoes - 16.67%, cucumbers - 16.66%, and carrots - 11.11%.

The nitrate contents of fresh meat indicated it was a safe food for Melitopol citizens, and the most dangerous foods of animal origin included the sausage products, which in all samples exceeded the MAC from 1.65 to 5.86 times.

The nitrate and nitrite pollution of food affected the health of the population of Melitopol, which was most often manifested in the increase of morbidity of the cardiovascular and digestive systems, oncopathology, and food poisoning. While it is difficult to eliminate the use of these contaminants in the food industry today, it is necessary to constantly control the quality of food products and to limit the consumption of the most nitratecontaining plant and animal products in the nutritional ration.

**Disclosure:** The authors have not conducted any research on animals or people for this article.

#### REFERENCES

- Babiuk AV, Makarova OV, Rohozynskyi MS, et al. Bezpeka kharchuvannia: suchasni problemy: Posibnykdovidnyk [Food Security: Current Issues: A Handbook]. Chernivtsi: Knyhy - XXI, 2005. p. 456.
- Hruzieva TS. Vplyv ekolohichnykh chynnykiv na formuvannia hlobalnoho tiaharia khvorob [The influence of environmental factors on the formation of the global burden of disease]. Naukovyi visnyk



Natsionalnoho medychnoho universytetu imeni O.O. Bohomoltsia. 2010; 27: 167-8.

- Panasenko TV, Krasnorutska KI Vmist nitrat-ioniv v produktakh kharchuvannia roslynnoho pokhodzhennia [The content of nitrate ions in food of plant origin]. Aktualni pytannia biolohii, ekolohii ta khimii. Rozdil khimiia. 2016; 12:103-12.
- Statistichni pokazniki dijal'nosti viddilu ohoroni zdorov'ja za 2019 rik [Healthcare activity statistics for 2019]. [the date of access 2020 Apr 04]: Available from: http://melzdrav-mlt.in.ua/statistichnipokazniki/.
- Glebova SJ, Golub OV, Davydenko NI. Opredelenie pokazatelej bezopasnosti svezhih ovoshhej, vyrashhennyh v Novosibirskoj oblasti [Determination of safety indicators of fresh vegetables grown in the Novosibirsk region]. Izvestija vysshih uchebnyh zavedenij. Pishhevaja tehnologija. 2018; 1: 102-5.
- 6. Dubinina, A.A. Toksychni rechovyny i metody yikh vyznachennia [Toxic substances and methods for their determination]. Kharkiv: ХДУХТ, 2016. р. 106.
- 7. Colla G, Hye-Ji K. Nitrate in fruits and vegetables. Scientia Horticulturae. 2018; 237: 221-38.
- Lundberg JO, Gladwin MT, Ahluwalia A. Nitrate and nitrite in biology, nutrition and therapeutics. Nat Chem Biol. 2009; 5: 865-74.
- Lamteva TV, Velykaia LV, Haidukova EP, et al. O kontaminacii nitratami produkcii rastenievodstva [About nitrate contamination of crop production]. Prikladnye informacionnye aspekty mediciny. 2018; 4: 111-7.
- Shutyuk V, Vasilenko S, Bessarab A, Benderska O. The research of the amount of heavy metals and nitroso compounds in concentrated tomato products. Kharchova nauka i tekhnolohiia.2016; 10: 56-60.
- 11. Ganchuk VD, Khrystiansen MH, Butenko OM, et al. Monitorynh nitrativ ta zakhody shchodo yikh zmenshennia u roslynnii produktsii [Monitoring of nitrates and measures for their reduction in plant production]. Vostochno-Evropeiskyi zhurnal peredovukh tekhnolohyi. 2012; 6:47-8.
- 12. Kharytonov M, Lyadska I, Kozechko V, et al. The nitrates nutrition status assessment and management of the horticultural crops in the steppe zone of Ukraine. ANNALS of Faculty Engineering Hunedoara.
- Menard C, Heraud F, Volatier J.-L, Leblanc J.-C. Assessment of dietary exposure of nitrate and nitrite in France. Food Addit Contam Part A. 2008; 25: 971-88.

- 14. International Journal of Engineering. 2019, Tome XVII. p.127-30.
- 15. Zhuravlèva VF, Capkov MM. Toksichnost' nitratov i nitritov [Toxicity of nitrates and nitrites]. Gigiena i sanitarija. 2003 ;1: 60-9.
- 16. Krohaljova SI, Cherepanov PV. Soderzhanie nitratov v rastitel'nyh produktah pitanija i ih vlijanie na zdorov'e cheloveka [The content of nitrates in plant foods and their impact on human health.]. Vestnik Priamurskogo gosudarstvennogo universiteta im. Sholom-Alejhema. 2016; 3: 27-36.
- 17. Derjagina VP, Krivosheeva LV, Savluchinskaja LA, et al. Mehanizmy realizacii modificirujushhego dejstvija nitritov na kancerogenez [Mechanisms for the implementation of the modifying effect of nitrites on carcinogenesis]. Novye informacionnye tehnologii v medicine, biologii, farmakologii i jekologii: materialy mezhdunarodnoj konferencii. Pod red. E.L. Gloriozova. Gurzuf–Jalta, 2017. C. 185-91.
- Skurikhin I.M., NechaevA.P. (2014). Vse o pishche . Vysshaya shkola. №1. P. 194-217.
- Norman G, Hord NG, Tang Y, Bryan NS. Food sources of nitrates and nitrites: the physiologic context for potential health benefits. Am J Clin Nutr. 2009; 90: 1-10.
- Temme EH, Van Devijvere S, Vinkx C, Huybrechts I, Goeyens L, van Oyen H. Average daily nitrate and nitrite intake in the Belgian population older than 15 years. Food Addit Contam Part A Chem Anal Control Expo Risk Assess. 2011; 28: 1193–1204.
- Kemmner S, Lorenz G, Wobst J, et al. Dietary nitrate load lowers blood pressure and renal resistive index in patients with chronic kidney disease: A pilot study, Nitric Oxide. 2017; 64: 7-15. doi.org/10.1016/j.niox.2017.01.011.
- Sebaei AS, Refai HM. Hazard index: probabilistic risk exposure of nitrate and nitrite in Egyptian fruits and vegetables, Int J Environ An Ch, 2019: 1-8. doi.org/10.1080/03067319.2019.1685666.
- 23. Mitek M, Anyżewska A, Wawrzyniak A. Estimated dietary intakes of nitrate in vegetarians compared to a traditional diet in Poland and acceptable daily intakes: is there a risk? Rocz Panstw Zakl Hig. 2008; 64: 105-9.
- Song P, Wu L, Guan W. Dietary Nitrates, nitrites, and nitrosamines intake and the risk of gastric cancer: A meta-analysis. Nutrients. 2015; 7: 9872-95. doi:10.3390/nu7125505
- 25. Analiz dijal'nosti likuval'no-profilaktichnih zakladiv m. Melitopol za 2017 rik [Analysis of medical and

29

preventive mortgages in the metro station Melitopol for 2017]. [the date of access 2020 Apr 04]: Available from: <u>http://melzdrav-mlt.in.ua/analitichna-dijalnist/</u>.

26. Statistichni pokazniki dijal'nosti viddilu ohoroni zdorov'ja za 2018 rik [Healthcare activity statistics for 2018] [the date of access 2020 Apr 04]: Available from: http://melzdrav-mlt.in.ua/statistichni-pokazniki/.